Inflation Overview

Domestic Inflation - Domestic annual headline inflation remained 7.1 percent in October 2022, which translates into a monthly inflation rate of 0.2 percent. The biggest contributors towards the annual prices were the Food & Non-Alcoholic Beverages (9.1 percentage points), Transport (17.8 percentage points) and Alcoholic beverages and tobacco (6.7) categories.

Short Term Forecasts - The short-term inflation forecast is presented in Table 2, with annual inflation expected to decrease by 0.1 percentage points from 7.1 percent to 7.0 percent in November 2022 before decreasing further to 6.7 percent in December 2022 and thereafter inching up to 6.9 percent in January 2022.

Medium Term Forecasts - The medium term forecast shows that, our baseline forecasts for annual headline inflation are 6.1 percent in 2022 and revised down to 4.9 from 5.2 percent in 2023. (see Figures 1 and 2).

 Table 1: International Price Forecast Summary

Category	2022 Q4	2023 Q1	2023 Q2	2
Brent Crude (USD/barrel)	93.0	89.0	88.0	
Maize (US Cents/bushel)	658.0	659.0	656.0	
Wheat (US Cents/bushel)	823.0	841.0	852.0	
Gold (USD/oz)	1740.0	1791.0	1816.0	
USD/ZAR	18.4	18.3	17.8	
SA Inflation (Annual %)	6.8	6.8	6.0	

Note:

*Source - Bloomberg, SARB

******Forecasts as at 21 November 2022

Namibia Inflation Forecast Report Research & Financial Sector Development, Bank of Namibia

Updated - November, 2022

Short and Medium Term Forecasts									
Table 2: 3 Month Inflation Forecasts, by Components									
Category	Weight	Oct 2022(A)	Nov 2022(F)	Dec 2022(F)	Jan 2022(F)	Trend			
Food	16.4%	9.1%	9.1%	8.9%	9.4%	~			
Alcoholic B&T	12.6%	6.7%	5.9%	5.4%	5.1%	\searrow			
Clothing	3.0%	0.8%	0.8%	0.9%	0.3%	×			
Housing	28.4%	2.3%	2.3%	2.3%	2.5%	\nearrow			
Furnishings	5.5%	9.6%	10.0%	10.0%	6.8%	×			
Health	2.0%	3.3%	2.6%	2.7%	3.7%	\nearrow			
Transport	14.3%	17.8%	17.6%	16.6%	17.0%	\searrow			
Communication	3.8%	0.1%	-0.2%	0.1%	0.2%	\nearrow			
Recreation	3.6%	5.2%	5.0%	5.5%	4.8%	\searrow			
Education	3.6%	3.1%	3.1%	3.1%	4.1%	\nearrow			
Hotels	1.4%	10.6%	10.9%	10.5%	6.8%	\searrow			
Misc	5.4%	3.8%	3.7%	3.6%	7.7%	\nearrow			
All Items	100.0%	7.1%	7.0%	6.7%	6.9%	X			

Figure 1: Quarterly Inflation Forecasts

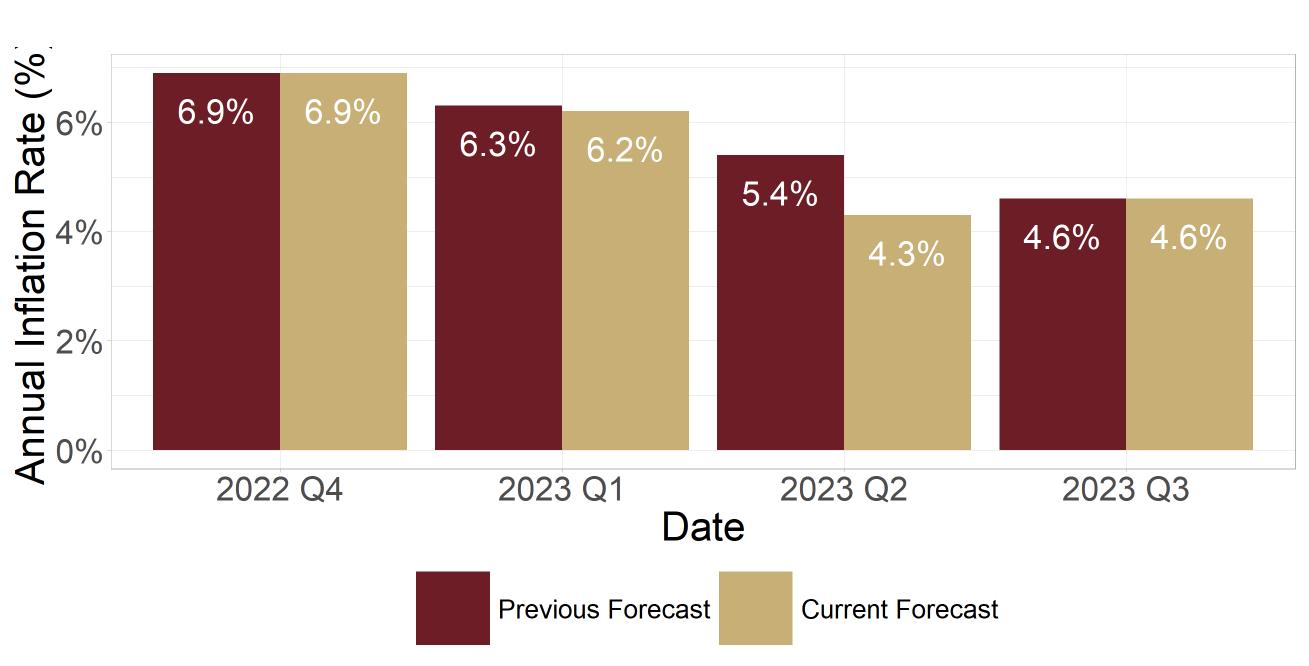
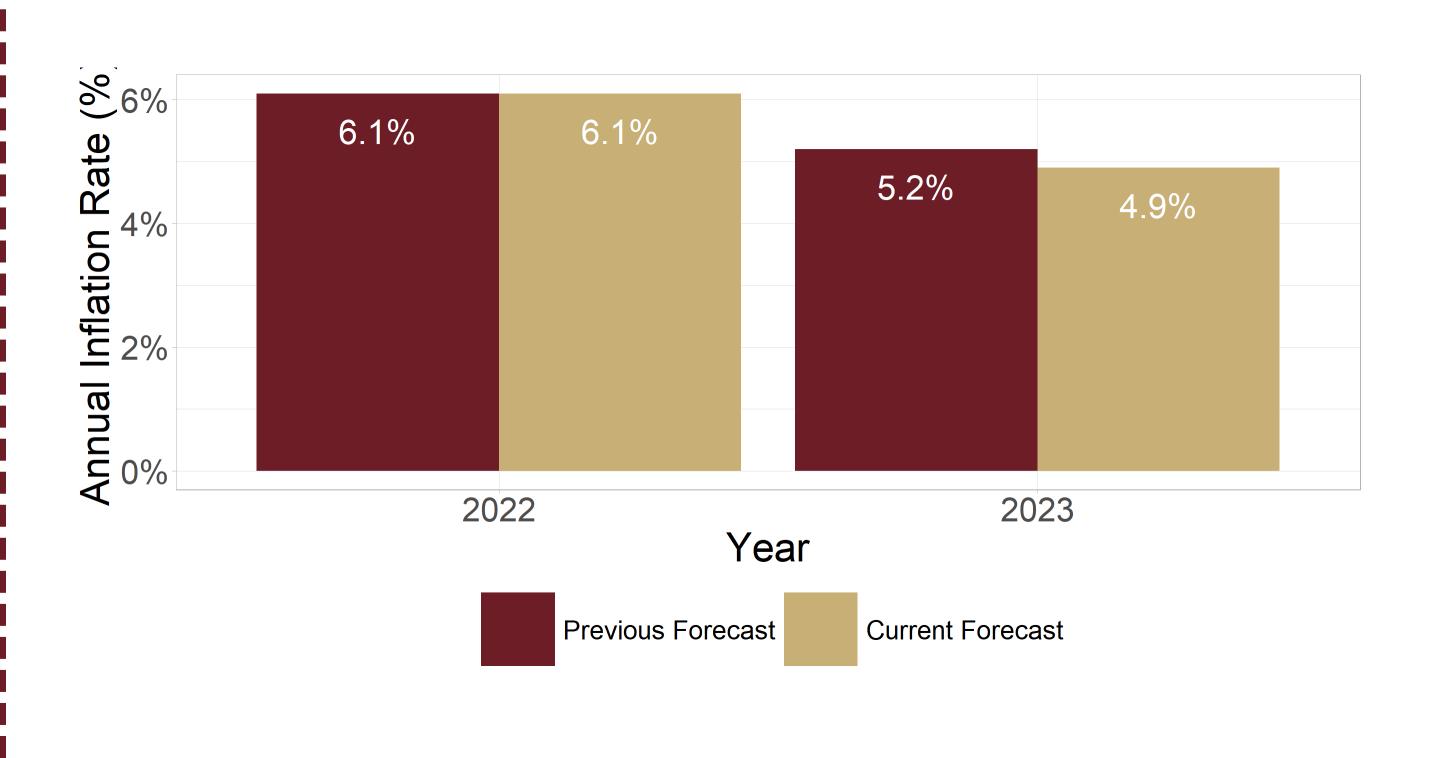
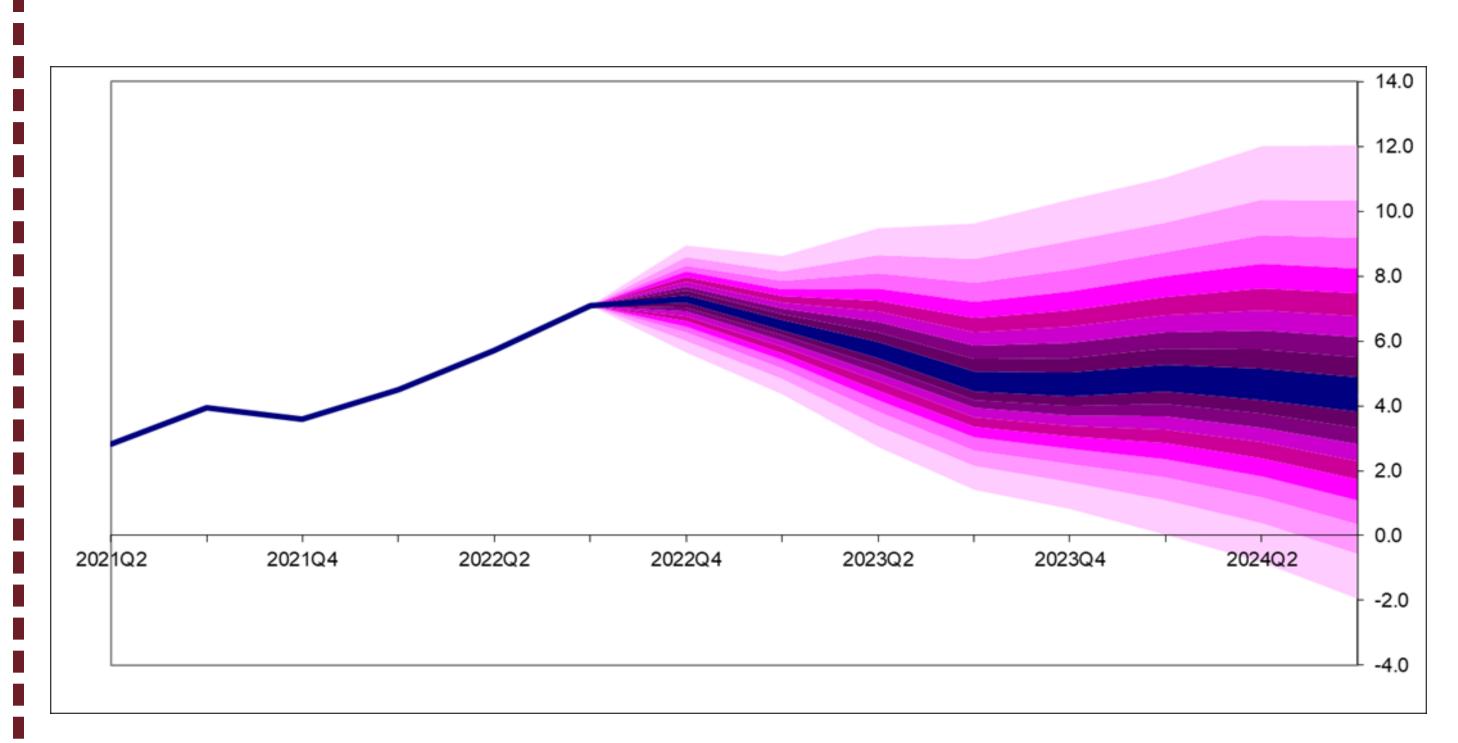


Figure 2: Yearly Inflation Forecasts



2023 Q3

91.0 622.0 854.0 1843.0 17.5 4.4



While best efforts were taken to ensure the accuracy of the data and information in this report, the Bank cannot take any responsibility for consequences resulting from the use of this information.

Contact

Enquiries related to this publication should be directed to:

The Director: Research and Financial Sector Development P.O. Box 2882 Windhoek Namibia Tel: +264 61 283 5056 Fax: +264 61 283 5231 E-mail: <u>research@bon.com.na</u> Website: <u>http://www.bon.com.na</u>



Figure 3: Inflation Forecast Fan Chart

Disclaimer