Namibia Inflation Forecast Report

Research & Financial Sector Development Department, Bank of Namibia



Updated - April, 2024

Inflation Overview

Domestic Inflation - Domestic annual headline inflation declined to 4.5 percent in March 2024, translating into an unchanged consumer price index (CPI) on a monthly basis. The biggest contributors towards the annual inflation rate were the *Food and Non-Alcoholic Beverages* (1.0 percentage points), *Alcoholic Beverages and Tobacco* (0.9 percentage points), *Housing, water, electricity, gas and other fuels* (0.8 percentage points) and *Transport* (0.7 percentage points) categories.

Short Term Forecasts - The short-term inflation forecast is presented in Table 2, with annual inflation expected to increase to 4.7 percent in April, 4.6 percent in May and 4.8 percent in June 2024.

Medium Term Forecasts - Through the medium term, our baseline estimates suggest that inflation will average 4.9 percent and 4.6 percent in 2024 and 2025 respectively (see Figures 1 and 2).

Table 1: International Price Forecast Summary

Category	2024 Q2	2024 Q3	2024 Q4	2025 Q1
Brent Crude (USD/barrel)	88.6	86.1	83.8	81.8
Maize (US Cents/bushel)	436.8	453.6	470.6	482.8
Wheat (US Cents/bushel)	564.8	590.5	616.1	633.4
Gold (USD/oz)	2359.4	2401.0	2429.8	2455.0
USD/ZAR	19.0	18.9	18.8	18.8
SA Inflation (Annual %)	5.1	5.3	4.7	4.7

Note:

Short and Medium Term Forecasts

Table 2: Monthly Inflation Forecast, by Components

Category	Weight	Mar 2024 (A)	Apr 2024 (F)	May 2024 (F)	Jun 2024 (F)	Trend
Food	16.4%	4.9%	5.2%	5.5%	5.9%	7
Alcoholic B&T	12.6%	6.8%	6.8%	6.6%	7.1%	7
Clothing	3.0%	2.2%	2.1%	1.7%	2.0%	7
Housing	28.4%	3.4%	3.6%	3.6%	3.5%	7
Furnishings	5.5%	4.2%	4.2%	4.6%	4.6%	7
Health	2.0%	3.6%	3.7%	3.8%	3.7%	7
Transport	14.3%	4.3%	5.3%	5.3%	5.7%	7
Communication	3.8%	-0.2%	-0.0%	-0.2%	-0.3%	7
Recreation	3.6%	9.6%	7.7%	6.6%	6.3%	7
Education	3.6%	1.7%	1.7%	1.7%	1.7%	\rightarrow
Hotels	1.4%	8.0%	8.3%	7.6%	7.6%	7
Misc	5.4%	3.4%	3.5%	3.3%	3.0%	7
All Items	100.0%	4.5%	4.7%	4.6%	4.8%	/

Figure 1: Quarterly Inflation Forecasts

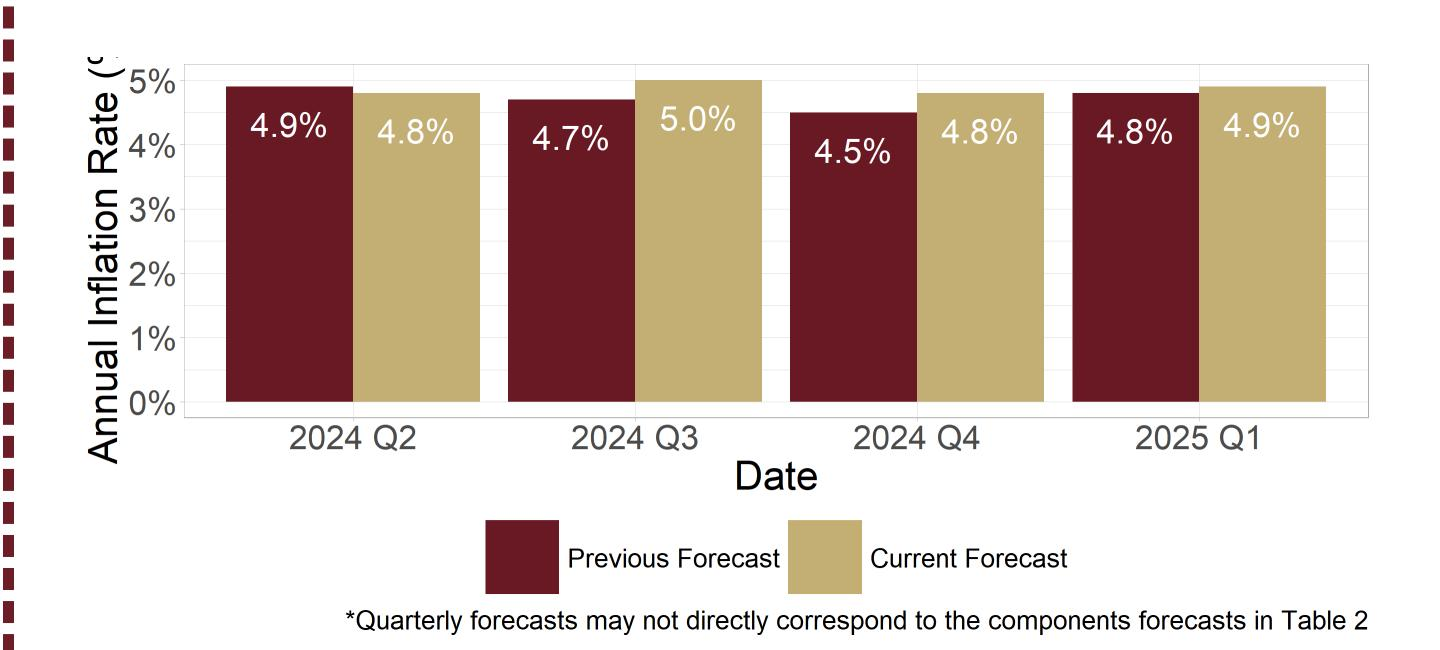
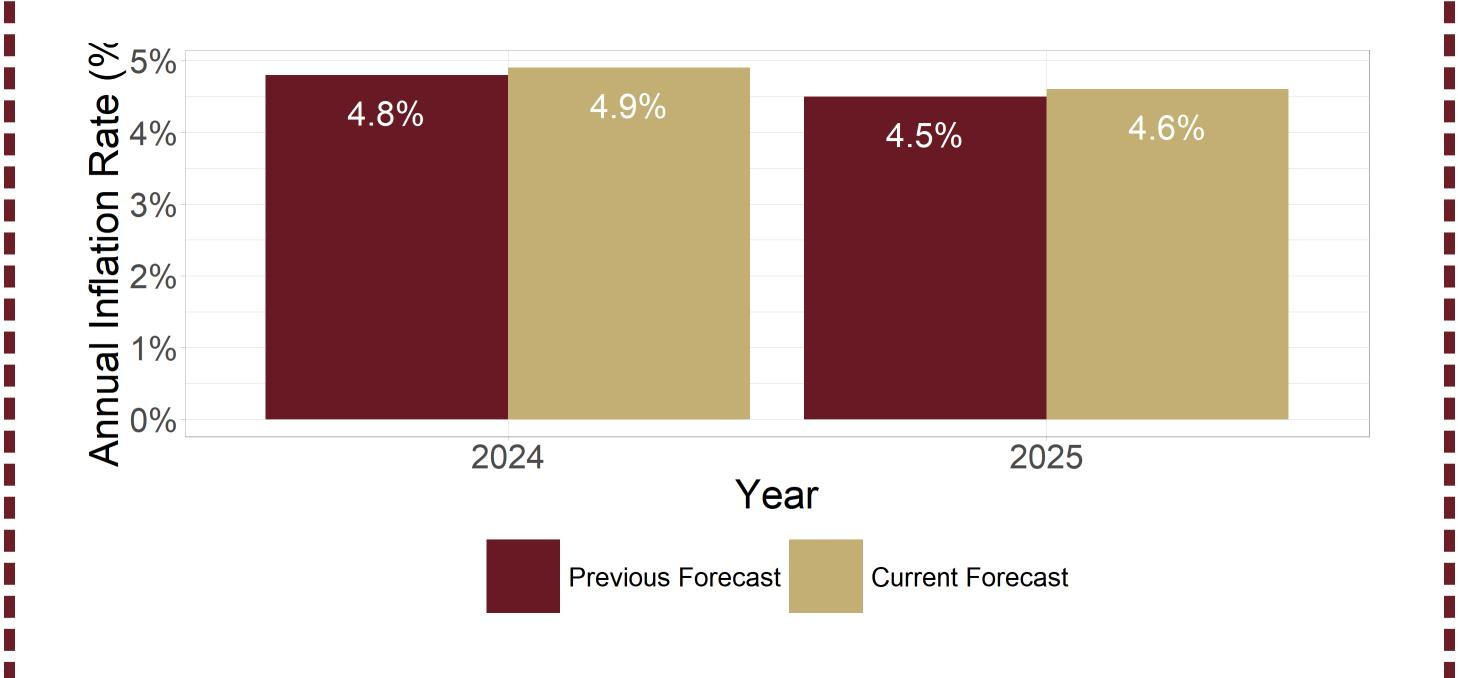


Figure 2: Yearly Inflation Forecasts



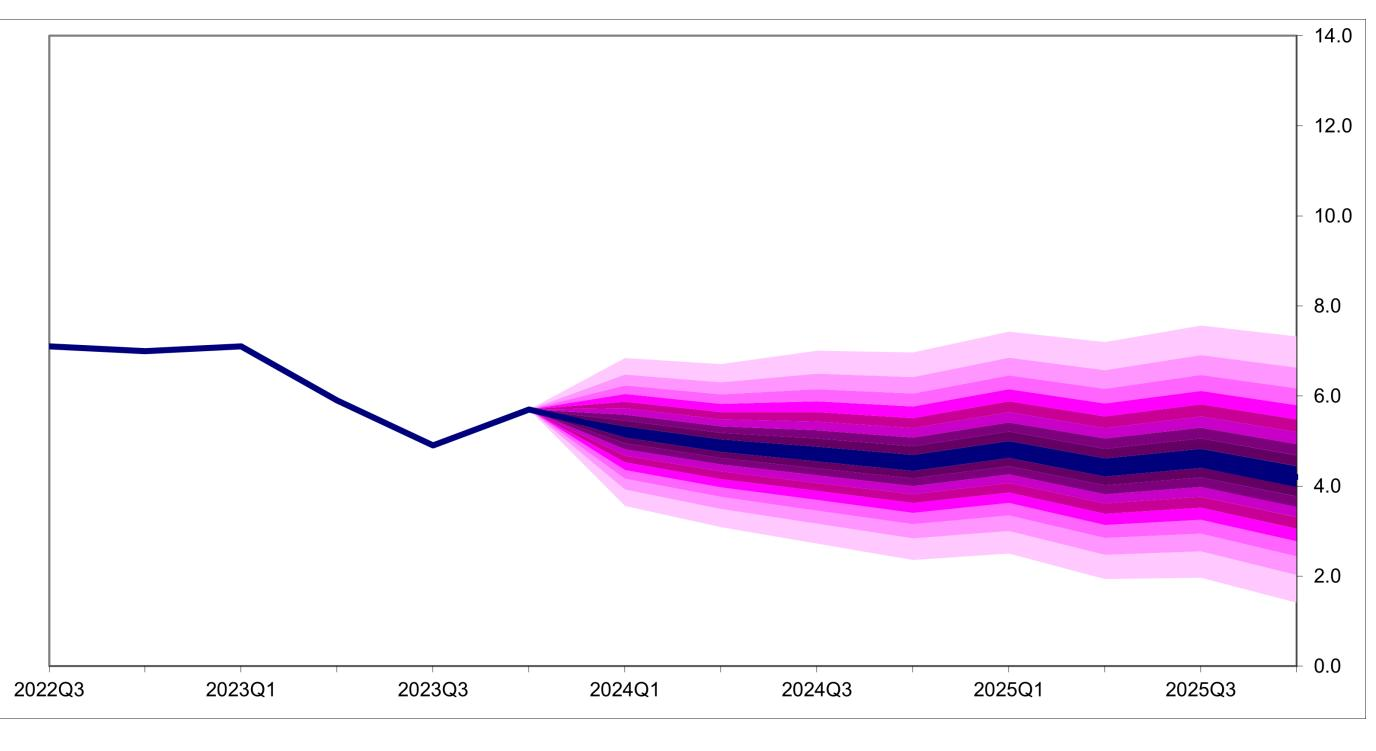


Figure 3: Inflation Forecast Fan Chart

Disclaimer

While best efforts were taken to ensure the accuracy of the data and information in this report, the Bank cannot take any responsibility for consequences resulting from the use of this information.

Contact

Enquiries related to this publication should be directed to:

The Director: Research and Financial Sector Development

P.O. Box 2882 Windhoek Namibia

Tel: +264 61 283 5056
Fax: +264 61 283 5231
E-mail: research@bon.com.na
Website: http://www.bon.com.na

^{*}Source - Bloomberg, SARB **Forecasts as at 10 April 2024